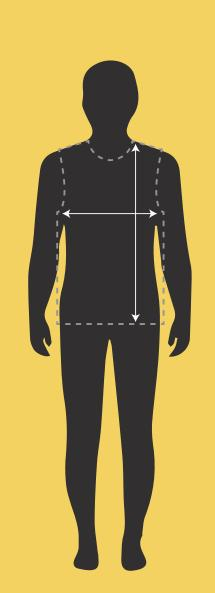

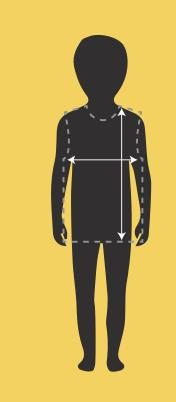
BASKETBALL SINGLET

SIZE CHART SPEC 206









| ADULT | WIDTH cm | LENGTH cm |
|-------|----------|-----------|
| XS | TBC | TBC |
| S | 52 | 70.5 |
| M | 55 | 72 |
| L | 58 | 73 |
| XL | 61 | 74 |
| 2XL | 65 | 75 |
| 3XL | 68 | 78.5 |
| 4XL | 70 | 80 |
| 5XL | 75 | 82 |
| 6XL | TBC | TBC |
| 7XL | TBC | TBC |

| KIDS | WIDTH cm | LENGTH cm |
|------|----------|-----------|
| K4 | TBC | TBC |
| K6 | TBC | TBC |
| K8 | 40 | 56 |
| K10 | 42 | 61 |
| K12 | 44 | 63.5 |
| K14 | 46 | 67 |
| K16 | 48 | 69 |

WHAT TO KNOW

APPROXIMATE MEASUREMENTS ARE IN CENTIMETERS, MEASURING WIDTH X
LENGTH. SIZING CAN VARY ACROSS ALL FABRICS, KEEPING IN MIND STRETCH
AND FLEXIBILITY.

HOW WE MEASURE

MEASURMENTS ARE OF THE PHYSICAL GARMENT LAID FLAT. WIDTH IS TAKEN FROM ARMPIT TO ARMPIT. LENGTH IS TAKEN FROM THE TOP NECK/SHOULDER TO THE BOTTOM HEM.

*1-3cm is within our discression on all sizing charts

